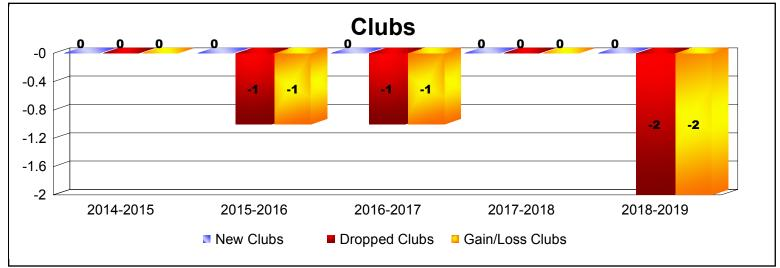
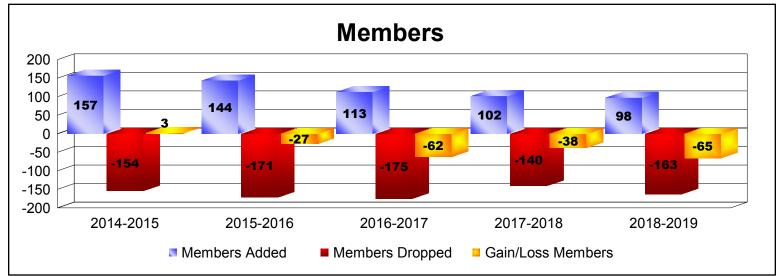
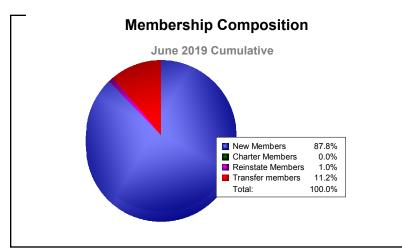
District 29 L

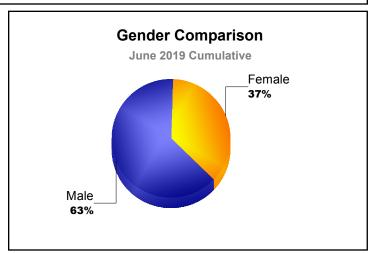
As of June 2019 Cumulative

Year	New Clubs	Dropped Clubs	Gain/ Loss Clubs	New Members	Charter Members	Reinstate Members	Transfer Members	Total Member Added	Total Members Dropped	Gain/ Loss Members
2014-2015	0	0	0	138	3	7	9	157	-154	3
2015-2016	0	-1	-1	136	0	1	7	144	-171	-27
2016-2017	0	-1	-1	106	0	5	2	113	-175	-62
2017-2018	0	0	0	93	0	6	3	102	-140	-38
2018-2019	0	-2	-2	86	0	1	11	98	-163	-65
Average	0	-1	-1	112	1	4	6	123	-161	-38









MBR0065 Page 1 of 1 10/3/2019 3:10:11PM